

PROTECTION AND CONNECTION

ABB Compact ATS

Compact without compromise









ABB Compact ATS

Compact without compromise

The new Compact ATS by ABB is just that – It's a compact, economical and innovative all-in-one solution that delivers all the safety and performance you would expect from a product supplying your most valuable assets. An automatic transfer switch does not need to be complex and difficult to use. Compared to conventional solutions, the ABB Compact ATS offers 100% easier and simpler operation in a 40% more compact package.

The Compact ATS is an ideal device for securing the availability of stand-by power in a wide variety of residential, commercial, industrial and agricultural structures. The IEC 60947-6-1 tested devices fulfil the requirements of Part 6-1, making them multiple function apparatus. ABB Compact ATS is a safe and approved solution for any application where a reliable and complete source transfer device is required.

Typical end use applications:

ABB Compact ATS devices work best when providing an alternative power source for any HVAC machinery. Here are just a few of the most typical locations where they are used:

- · Residential, commercial and industrial facilities
- Telecommunication and data centres
- Agricultural applications
- · And more...



Safety and protection

All current-carrying parts of the device are fully enclosed without exposed wiring, providing protection against direct contact. In case of an emergency or testing event, an external, easily accessible manual handle provides a safe and easy (electrical or non-electrical) source transfer.



Space saving

The device has been designed to be extremely compact and fully enclosed. Compared to a conventional solution, the Compact ATS takes up approximately 40% less cabinet space. The all-inone design means that no additional accessories are needed. You don't even need an extra external power source.



Affordable range

Affordability has been one of the key objectives for this device. The available functionalities have been carefully selected to meet market requirements without added niche features that would elevate price. It is simple, reliable and functional.



TECHNICAL DATA

_

Technical data

OTM_C_D products overview



OTM_C20D

For Network/Network application

Fixed version with pre-defined delay times and voltage thresholds

Fixed version

Number of poles	Rated current [A]	Rated voltage [V]	Voltage sensing	Туре	Ordering code	Weight [kg]
2	63	230:220-240	Top in	OTM63F2C20D230C	1SCA151421R1001	1.75
2	125	230:220-240	Top in	OTM125F2C20D230C	1SCA151417R1001	1.75
3	63	400:380-415	Top in	OTM63F3C20D400C	1SCA151423R1001	1.75
3	125	400:380-415	Top in	OTM125F3C20D400C	1SCA151419R1001	1.75
4	40	400:380-415	Top in	OTM40F4C20D400C	1SCA151252R1001	2.00
4	63	400:380-415	Top in	OTM63F4C20D400C	1SCA151254R1001	2.00
4	125	400:380-415	Top in	OTM125F4C20D400C	1SCA151250R1001	2.00



OTM_C21D

For Network/Network and Network/ Genset applications

Adjustable version with configurable transfer and back-switching delays Adjustable over and under-voltage thresholds

Adjustable version

Number of poles	Rated current [A]	Rated voltage [V]	Voltage sensing	Туре	Ordering code	Weight [kg]
2	63	230:220-240	Top in	OTM63F2C21D230C	1SCA151422R1001	1.75
2	125	230:220-240	Top in	OTM125F2C21D230C	1SCA151418R1001	1.75
3	63	400:380-415	Top in	OTM63F3C21D400C	1SCA151424R1001	1.75
3	125	400:380-415	Top in	OTM125F3C21D400C	1SCA151420R1001	1.75
4	40	400:380-415	Top in	OTM40F4C21D400C	1SCA151253R1001	2.00
4	63	400:380-415	Top in	OTM63F4C21D400C	1SCA151255R1001	2.00
4	125	400:380-415	Top in	OTM125F4C21D400C	1SCA151251R1001	2.00
4	40	400:380-415	Bottom in	OTM40F4CB21D400C	1SCA150580R1001	2.00
4	63	400:380-415	Bottom in	OTM63F4CB21D400C	1SCA150586R1001	2.00
4	125	400:380-415	Bottom in	OTM125F4CB21D400C	1SCA150574R1001	2.00

Technical data

Compact automatic transfer switches

Automatic transfer switches functionality

OTM_C_D products overview	OTM_C20D_	OTM_C21D_
Features	x	х
Rated operational voltage Ue	154	V AC - 480 V AC +/- 20% + N
Rated frequency		50 / 60 Hz +/- 10%
Voltage sensing precision		5%
Frequency sensing precision		1%
Rated impulse withstand voltage, Uimp		6 kV
Overvoltage category		III
Pollution degree		2
Protection rating for the front panel		IP20
Operating temperature		-20+ 60 °C
Transportation and storage temperature		– 25+ 80 °C
Altitude		Max. 2000m
Humidity With condensation		5 %98 %
Humidity Without condensation		5 %90 %
On analysis of Tomas		
Operation Types		
Manual operation with handle	Х	X
Local operation with front panel keypad		X
Automatic transfer switching equipment (ATSE)	Х	X
Applications		
Transfer between two Transformers	х	X
Transfer between a Transformers and a generator		X
Operation modes		
Automatic transfer and back-switching operation	х	X
Automatic transfer and manual back-switching operation	Х	X
Source failure detections		
No voltage	X	X
Undervoltage	Fixed 0.7Ue	0.7-0.95 Ue
Overvoltage	Fixed 1.3Ue	1.05-1.3 Ue
Phase missing	х	X
Voltage unbalance		X
Invalid frequency		X
Configuration		
By DIP switches	х	X
By rotary switches		х
Two power status display	x	X
Two switches status display	x	X
Auto status display	x	X
Alarm display	x	х

TECHNICAL DATA

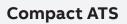
Technical data

Compact automatic transfer switches

Automatic transfer switches functionality

OTM_C_D products overview	OTM_C20D_	OTM_C21D_
Time delays		
Delay on transfer ³⁾		0-30s
Back-switching delay		0-900s
Generator stop delay		30s,400s
Signals input and output		
Emergency Off with 24VDC signal input	x	х
Test signal input		х
Switch position signal	With Auxiliary contacts	Without Auxiliary contact
Alarm output signal		Х

 $^{^{\}scriptscriptstyle 3)}$ Overvoltage and undervoltage conditions




Easy use and installation





02 DIN- rail mounting



03 Base mounting with screws

Technical data

Compact automatic transfer switches OTM40...125_

Compact automatic transfer switches

						Switch size
Data according to IEC 60947-3			_	OTM40_	OTM63_	OTM125_
Rated insulation voltage and rated operational voltage AC20/DC20		Pollution degree 3	V	800	800	800
Dielectric strength	-	50 Hz 1min.	kV	6	6	6
Rated impulse withstand voltage		00112 2111111	kV	8	8	8
Rated thermal current and rated	/ ambient 40°C	In open air	A	40	63	125
operational current AC20/DC20	/ ambient 40°C	· · · · · · · · · · · · · · · · · · ·	A	40	63	125
	/ ambient 60°C		A	32	50	100
with minimum conductor cross section	7 difficile do C	Cu	mm²	10	16	50
Rated operational current, AC-21A		up to 500 V	Α	40	63	125
Rated operational current, AC 21A		690 V	A	40	63	125
Rated operational current, AC-22A		up to 500 V	A	40	63	125
	-	690 V	A	40	63	125
Rated operational current, AC-23A		up to 415 V	A	40	63	90
Rated operational current, AC 23A	-	500 V	A	40	60	70
	-	690 V	A	40	40	50
Rated operational current / poles in series,	DC-21 A	up to 48 V	A	40/1	63/1	125/1
nated operational current, poles in series,	-	110 V	A	40/2	63/2	125/2
	-	220 V	A	40/4	63/4	100/4
Rated operational current / poles in series,	up to 48 V	A	40/1	63/1	125/1	
nated operational current, poles in series,	-	110 V	A	40/2	63/2	125/2
	-	220 V	A	40/4	63/4	80/4
Rated operational current / poles in series,	DC-53V	up to 48 V	A	40/1	63/1	125/1
rated operational current / poles in series,	DC-23A	110 V	A	40/1	63/2	125/1
	-					
Data departised review AC 22A1)		220 V	A	40/4	63/4	63/4
Rated operational power, AC-23A ¹⁾ The kW-ratings are accurate for 3-phase	-	230 V	kW	7.5	15	22
1500 R.P.M. standard asychronous motors	-	400 V	kW	18.5	30	45
	-	415 V	kW	18.5	30	45
	-	500 V	kW	22	37	45
Data diseasilia a canaditu in catagony AC 22		690 V	kW	37	37	45
Rated breaking capacity in category AC-23	-	up to 415 V	A	320	504	720
	-	500 V	A	320	480	560
Rated conditional short-circuit current Ip	In (1 m a) FO k A 41 F V	690 V	A	320	320	400
(r.m.s.) and corresponding max. allowed	Ip (r.m.s.) 50 kA, 415 V	îc (peak)	kA _	16.5	16.5	16.5
cut-off current îc (peak) value.	Max. OFA_fuse size	gG/aM	A/A	125/125	125/125	125/125
The cut-off current îc refers to values	Ip (r.m.s.) 18 kA, 690 V	îc (peak)	kA_	11	11	11
listed by fuse manufacturers (single	Max. OFA_fuse size	gG fa (neals)	A	125	125	125
phase test acc. to IEC60269).	Ip (r.m.s.) 50 kA, 690 V	îc (peak)	kA _	10	10	10
Bata dala antatina a unitabata a di accompat	Max. OFA_fuse size	gG/aM	A/A	63/63	63/63	63/63
Rated short-time withstand current	lcw (r.m.s.)	690 V 1s	kA	2.5	2.5	2.5
Rated short-time making capacity2)	Icm (peak)	690 V	kA	3.6	3.6	3.6
Power loss / pole	With rated current		W	1.6	2.8	6.3
Mechanical endurance	Number of oper. cycles ³⁾		Cycles	10 000	10 000	10 000
Cable size	Cu-wire size suitable for terminal clamps		mm²	2.5-25/2x2.5-16	10-70	10-70
			AWG	14-4/2x14-6	8-00	8-00
Terminal tightening torque	Counter torque required	_	Nm	6	6	6
Operating torque	Typical for 3-pole		Nima		_	-
Operating torque	switches		Nm	1.75	1.75	1.75
Weight without accessories	3-pole switch		kg	1.75	1.75	1.75
	4-pole switch		kg	2.00	2.00	2.00

TECHNICAL DATA

Technical data

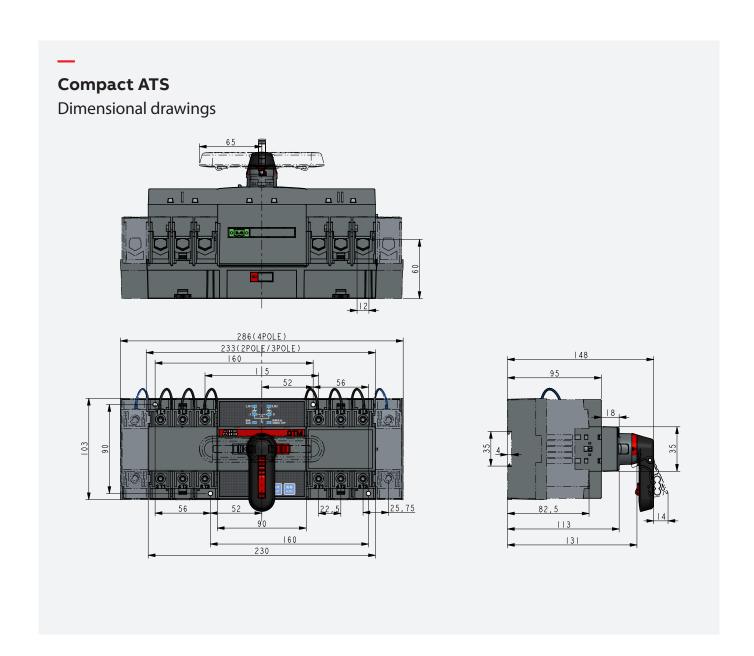
Compact automatic transfer switches OTM40...125_

Compact automatic transfer switches

						Switch size
Data according to IEC 60947-6-1				OTM40_	OTM63_	OTM125_
Class of equipment				PC	PC	PC
Rated short-time withstand current	Icw (r.m.s.)	690 V 0.1s	kA	5	5	5
Conditional short-circuit current	lcc (r.m.s.)	415 V	kA	50	50	50
Corresponding fuse rating	gG/aM fuse	415 V	Α	125	125	125
Rated operational current, AC-31B		up to 415 V	Α	40	63	125
Rated operational current, AC-32B		up to 415 V	Α	40	63	125
Rated operational current, AC-33B		up to 415 V	Α	40	63	80

 $^{^{1)}}$ These values are given for guidance and may vary according to the motor manufacturer

³⁾ Operating cycle: O - I - O - II - O



²⁾ Short circuit duration > 50ms, without fuse protection

Ordering information

Accessories



OTVS0



OA1G01



OA8G01

Handles, direct mounting

Plastic I - O - II handle.

Suitable for switches	Colour	Installation side	Туре	Order number	Units/type [pcs]	Weight/ unit [kg]
OTM40125F_CM	Black	Shaft incl.	OHB65D6CM	1SCA022807R9430	1	0.12

Handle storage clip

The handle can be stored in the handle storage clip OTVS0. The handle storage clip can be fixed to a panel frame using the included adhesive tape.

Suitable for switches	Туре	Order number	Units/type [pcs]	Weight/ unit [kg]
OTM40125F_CM	OTVS0	1SCA117524R1001	1	0.02

Auxiliary contacts

Snap-on mounting to the switch, IP 20, max. 2 blocks/ side. I_{th} = 16 A, suitable for cable cross sections max. 2 x 2.5 mm². Simultaneous action with the main contacts. The type and ordering number is for one piece.

Suitable for switches	Contact fun- ction	Installation side	Туре	Order number	Units/type [pcs]	Weight/ unit [kg]
OTM40125F_CM	1NO	Right	OA1G10	1SCA022353R4970	1	0.03
OTM40125F_CM	1NC	Right	OA8G01	1SCA022744R2240	1	0.03
OTM40125F_CM	1NO	Left	OA7G10	1SCA022673R1140	1	0.03
OTM40125F CM	1NC	Left	OA1G01	1SCA022353R4890	1	0.03

ACCESSORIES 11

Ordering information

Accessories



OTS_T3



OTS_T1



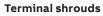
OZXT1



OZXT2...3



OZXT6



Transparent plastic, snap-on mounting to the switches, IP20. The full shrouding of a 3-pole change-over switch is achieved with four 3-pole shrouds.*

Suitable for switches	Туре	Order number	Units/type [pcs]	Weight/ unit [kg]
For three pole switches				
OTM40125F_CM	OTS125T3	1SCA022379R9680	1	0.03
For fourth pole				
OTPS60FP, OTPS125FP	OTS125T1	1SCA022379R9760	1	0.03

Terminal clamp sets

Suitable for switches	Contact function	Туре	Order number	Units/type [pcs]	Weight/ unit [kg]
Terminal clamp sets for Al-	and Cu-cables insulated version	ns			
OTM40125F_CM	1650 Al / 2.550 Cu	OZXT1	1SCA022469R6310	3	0.06
OTM63125F_CM	16120 Al/Cu	OZXT2	1SCA022620R7200	3	0.21
OTM63125F_CM	2x(1650) Al/Cu	OZXT3	1SCA022639R0720	3	0.21
Including 0.752.5 mm2 vo	Itage sensing connection. Voltage	ge sensing wir	es are not included in t	he delivery	
OTM40125F_CM	1650 Al/2.550 Cu	OZXT6	1SCA122537R1001	3	0.06
Terminal clamp sets for Al-	and Cu-cables				
OTM40125F_CM	1070 Al/Cu	OZXL1	1SCA022439R6770	3	0.14

Parallel connection kits

Finger protected connection bars for parallel connection of the upper or lower terminals. The bars accept additional cables, the maximum size is stated below.

Suitable for switches	Cable crosssection [mm²]	Туре	Order number	Units/type [pcs]	Weight/ unit [kg]
OTM40F3CM_	2.525/2x2.516	OMZC003	1SCA121324R1001	1	0.5
OTM40F4CM_	2.525/2x2.516	OMZC004	1SCA121325R1001	1	0.65
OTM40125F3CM_	1070	OMZC03	1SCA117037R1001	1	0.5
OTM40125F4CM_	1070	OMZC04	1SCA117038R1001	1	0.65

^{*}Terminal shrouds can also be mounted on parallel connection kits.





ABB Oy Protection and Connection

P.O. Box 622 FI-65101 Vaasa, Finland Phone: +358 10 22 11 Fax: +358 10 22 45708

www.abb.com

Find the address of your local sales organization on the ABB homepage:

www.abb.com/contacts
> Low Voltage Products and Systems

